UNITED STATES SECURITIES AND EXCHANGE COMMISSION Washington, D.C. 20549

FORM 8-K

CURRENT REPORT Pursuant to Section 13 or 15(d) of the Securities Exchange Act of 1934

Date of Report (Date of earliest event reported) April 23, 2008

STURM, RUGER & COMPANY, INC.

(Exact Name of Registrant as Specified in its Charter)

DELAWARE (State or Other Jurisdiction of Incorporation) 001-10435 (Commission File Number)

06-0633559 (IRS Employer Identification Number)

ONE LACEY PLACE, SOUTHPORT, CONNECTICUT 06890 (Address of Principal Executive Offices) (Zip Code)

Registrant's telephone number, including area code (203) 259-7843

Check the appropriate box below if the Form 8-K filing is intended to simultaneously satisfy the filing obligation of the registrant under any of the following provisions (*see* General Instruction A.2. below):

Written communications pursuant to Rule 425 under the Securities Act (17 CFR 230.425)

Soliciting material pursuant to Rule 14a-12 under the Exchange Act (17 CFR 240.14a-12)

Pre-commencement communications pursuant to Rule 14d-2(b) under the Exchange Act (17 CFR 240.14d-2(b))

Pre-commencement communications pursuant to Rule 13e-4(c) under the Exchange Act (17 CFR 240.13e-4(c))

Page 1 of 4

Item 8.01 Other Events.

The Company is furnishing its presentation delivered at its 2008 Annual Meeting on Wednesday, April 23, 2008 (the "Annual Meeting Presentation"). The Annual Meeting Presentation is attached as Exhibit 99.1 to this Current Report on Form 8-K and shall not be deemed to be "filed" for the purpose of Section 18 of the Securities Exchange Act of 1934 or otherwise subject to the liabilities of that section. The disclosure of the Annual Meeting Presentation on this Current Report on Form 8-K will not be deemed an admission as to the materiality of any information in the Report that is required to be disclosed by Regulation FD.

The Company does not have, and expressly disclaims, any obligation to release publicly any updates or any changes in the Annual Meeting Presentation or its expectations or any change in events, conditions, or circumstances on which any forward-looking statement is based.

The Annual Meeting Presentation is available on the Company's website at www.ruger.com/corporate/. The Company reserves the right to discontinue that availability at any time.

Item 9.01 Financial Statements and Exhibits.

Exhibit No. Description

99.1 The Annual Meeting Presentation, delivered at the Company's Annual Meeting of shareholders on April 23, 2008.

SIGNATURES

Pursuant to the requirements of the Securities Exchange Act of 1934, the registrant has duly caused this report to be signed on its behalf by the undersigned, hereunto duly authorized.

STURM, RUGER & COMPANY, INC.

By: <u>/S/ THOMAS A. DINEEN</u> Name: Thomas A. Dineen Title: Principal Financial Officer, Vice President, Treasurer and Chief Financial Officer

Dated: April 23, 2008

EXHIBIT 99.1

STURM, RUGER & CO., INC.

Annual Meeting April 23, 2008



Caution – Forward Looking Statements



Statements made in the course of this meeting that state the Company's or Management's intentions, hopes, beliefs, expectations or predictions of the future are forward-looking statements. It is important to note that the Company's actual results could differ materially from those projected in such forward-looking statements. Additional information concerning factors that could cause actual results to differ materially from those in the forwardlooking statements is contained from time to time in the Company's SEC filings, including but not limited to the Company's reports on Form 10-K for the year ended December 31, 2007 and Form 10-Q for the quarter ended March 29, 2008. Copies of these documents may be obtained by contacting or the SEC or on the Company website the Company at www.ruger.com/Corporate/ or the SEC website at www.sec.gov . Furthermore, the Company disclaims all responsibility to update forwardlooking statements.



Investment Community Communications Policy Effective April 11, 2008

To balance our desire to maintain and cultivate investor interest and confidence in the Company with our limited resources and our need to abide by Regulation FD, we have adopted the following communications policy:

- No meetings will be held with individual investors or analysts. Written questions are welcome and may be submitted throughout the year and will be addressed, if appropriate, in the MD&A section of the next quarterly filing.
- 2. No financial forecasts or earnings guidance will be given.
- 3. We anticipate implementing quarterly conference calls in 2009.
- 4. We will present at appropriate investor forums, but only during the 4-weeks immediately after a quarterly filing. A current posting of those forums can be found at www.ruger.com/Corporate/S-Forums.html.

2008 Investor Forums



Tuesday, April 29, 2008: New York City Contact: Eric May, Sandgrain Securities

Thursday, May 1, 2008: Little Rock, Arkansas Contact: Paul Swinand, Stephens, Inc.

Monday, May 5, 2008: Boston Contact: Eric May, Sandgrain Securities

Tuesday, May 6, 2008: Chicago Contact: Eric May, Sandgrain Securities

Monday, May 12, 2008: New York Contact: Jim Barrett, C. L. King

Tuesday, May 13, 2008: Boston Contact: Jim Barrett, C. L. King

Investment Highlights

- Leading Firearms Brand
- Experienced, Dynamic Board of Directors
- Strong Management Team
- Strong Market Position in Rifles, Revolvers and Pistols
- Recent, Exciting New Product Launches
- Strong Balance Sheet: Well positioned to take advantage of business opportunities as they arise
- Improving Fundamentals

NYSE: RGR

Shares Outstanding: 20.4 Million Price: \$7.64 (4/18/08) Market Capitalization: \$154 Million

Company Profile



- Trailing 12 Months Sales of \$150.4 million (period ending 03/29/2008)
- Manufacturing Facilities in Newport, NH & Prescott, AZ
- Corporate Office in Southport, CT
- 1,117 Non-Union Employees
- Investment Castings sell to 25 other Firearms Manufacturers
- Firearms Products:

<u>Rifles</u>	<u>Pistols</u>	<u>Revolvers</u>	<u>Shotguns</u>
Single Shot Autoloading Bolt Action	Rimfire Centerfire	Single Action Double Action	Over & Under

- 2-Step Distribution: sell to 15 wholesale distributors
- 292 Catalog SKUs



Michael Fifer

Chief Executive Officer and Director

With Ruger for 1-1/2 years – Age 51

Former EVP Mueller Industries (NYSE: MLI)

Former President North American Operations at Watts Industries (NYSE: WTS)

- BS in Physics from the U.S. Naval Academy
- U. S. Navy Nuclear Power School
- MBA from the Harvard Business School







Stephen Sanetti President, General Counsel, and Director

Resigning effective May 1 to become CEO of the National Shooting Sports Foundation (NSSF)



Tom Dineen Chief Financial Officer, Treasurer

With Ruger for 11 years – Age 39

Former Audit Manager at KPMG LLP

• BS in Accounting from Boston College





Chris Killoy

Vice President of Sales & Marketing

With Ruger for 2-1/2 years – Age 49

19 years in Firearms Industry

Former GM at Savage Range Systems

Former VP of Sales & Marketing at Smith & Wesson

Formerly with GE Aerospace

Major, USAR (Ret.)

• BS from U.S. Military Academy





Mark Lang Group Vice President

Joined Ruger in February – Age 51

Former President of Custom Products Division, Mueller Industries (NYSE: MLI)

Former manufacturing executive with Thomas & Betts, Black & Decker, General Electric

- BS in Environmental Engineering from Florida State
- MS in Industrial Engineering from University of Tennessee
- Graduate of GE Manufacturing Management Program





Tom Sullivan

Vice President of Newport Operations

With Ruger for 1-3/4 years – Age 48

Former Manufacturing Executive at IMI Norgren, Rexnord, and TRW Automotive. Tom has extensive experience in manufacturing, supply chain, and product development. He has been a student and teacher of the Toyota Production System for the last 15 years.

- BS in Mechanical Engineering from the Illinois Institute of Technology (IIT)
- MS in Mechanical Engineering from the Massachusetts Institute of Technology (MIT)
- MBA from University of Chicago





Steve Maynard

Vice President Lean Business Development

With Ruger for 1 year – Age 53

Former VP of Engineering and CIO of Wiremold

- BS in Engineering from Worcester Polytechnic Institute
- MBA from the Rensselaer Polytechnic Institute





Jeff Barger

Exec. Director of Corporate Development

With Ruger since September – Age 51

Former VP Corporate Development of Dynatech. Experienced entrepreneur.

• BA in Economics and BS in Political Science from Denison





Leslie Gasper Corporate Secretary

With Ruger for 34 years – Age 39 and holding...

• Associate of Arts from Fairfield University





- Ruger Brand Strength
 - Rugged, reliable firearms products priced at a good value to consumers
- Markets Ruger participates in:
 - Sporting firearms for hunting, target shooting, and plinking
 - Striker-fired pistols (SR9) Launched October 18, 2007
 - Compact carry pistols (LCP) Launched February 2, 2008
- Higher growth markets Ruger has not participated in:
 - Compact carry revolvers
 - AR-15 style rifles



	2008		200	7		
Bookings	Q1	Q4	Q3	Q2	Q1	
Orders Received	\$73.8	\$32.8	\$25.4	\$39.1	\$58.9	
Units Ordered	260,100	113,100	80,900	115,300	175,700	
Average Unit Value of Bookings	\$257	\$262	\$284	\$307	\$303	
	2008	2007				
Shipments	Q1	Q4	Q3	Q2	Q1	
Firearms Revenue	\$40.7	\$31.7	\$29.3	\$39.6	\$43.6	
Units Shipped	137,700	111,900	98,600	129,600	141,700	
Average Sell Price	\$296	\$283	\$297	\$305	\$308	


	2008	2007				
Backlog	Q1	Q4	Q3	Q2	Q1	
Ending Backlog	\$40.7	\$17.9	\$16.2	\$23.3	\$27.9	
Units in Backlog	157,100	36,500	35,700	53,400	68,300	
Average Unit Value of Backlog	\$234	\$444	\$411	\$395	\$370	

Orders Received, Firearms Revenue, and Ending Backlog in millions

- Aggressive new product development
- Line extensions in existing firearms category and niche special runs and limited editions
- New opportunities for licensing and accessory sales
- Increasing the size of the field sales force
- Partnerships











New Products in 2007 and Q1 2008:

- Hawkeye Bolt Action Rifles including .375 Ruger
- Mini-14 Target Rifle
- SR9
- SP101 in .327 Federal Magnum
- Charger pistol
- Ruger Compact Magnums in .300 RCM and .338 RCM
- NRA Mini-14
- LCP

















New style of product launches













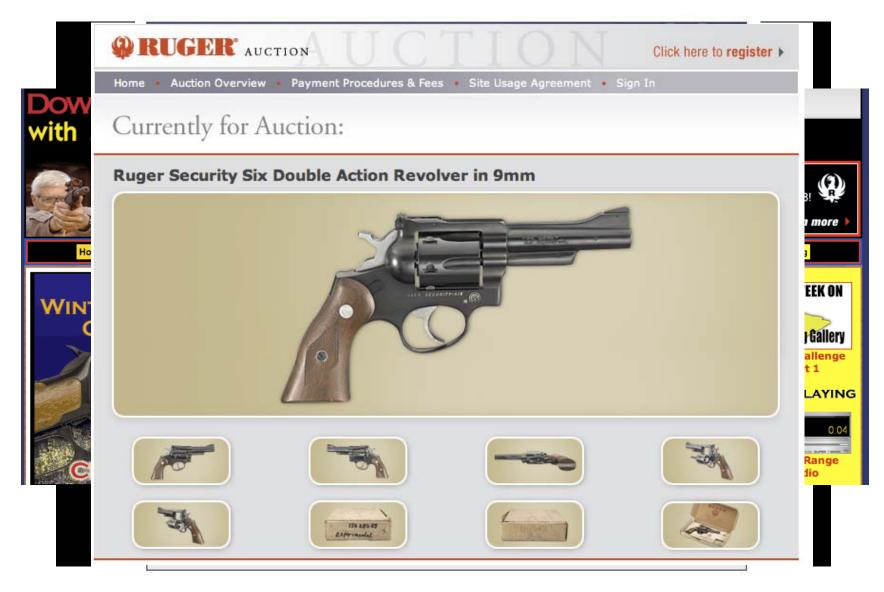
New Print Approach







New Web Approach





Go

Q RUGER ARMS MAKERS FOR RESPONSIBLE CITIZENS® Site Search by Google **Television** Product Service Firearms News & Resources On-line Store VERSUS RUGER'S ADVENTURES on VERSUS™ Ruger's Adventures on VERSUS[™] VERSUS 🚺 Ruger's Adventures on VERSUS™ celebrates the world's best hunting by taking viewers along on some of the planet's finest big game and bird hunting adventures. From the peaks of the Rockies to the tundra of Patagonia, this series showcases the drama and excitement that is the hallmark of the hunting life. RUGER'S ADVENTURES == th of EPISODES: names Colorado Elk Join us as we hunt elk at Keyah Grande in Durango, Colorado with Steve Le Blanc, an artistic bronze sculptor. Watch Episode Preview 🚨 Texas Whitetail In this jaw-dropping episode, watch former Mrs. Nebraska 2003, Olivia Angelloz,

blast away the competition as she hunts a Texas whitetail for the very first time! Watch Episode Preview



HOGUE



WNEW COLLECTOR'S EDITION W

Partnerships

- InterMedia
- Hornady
- Federal Ammunition
- Down Range TV
- Hogue
- NRA
- Crimson Trace
- Burris
- Big Rock



FEDERA PREMIU















New Licensing Partnership

• UMAREX TRUKERE REDHAWK

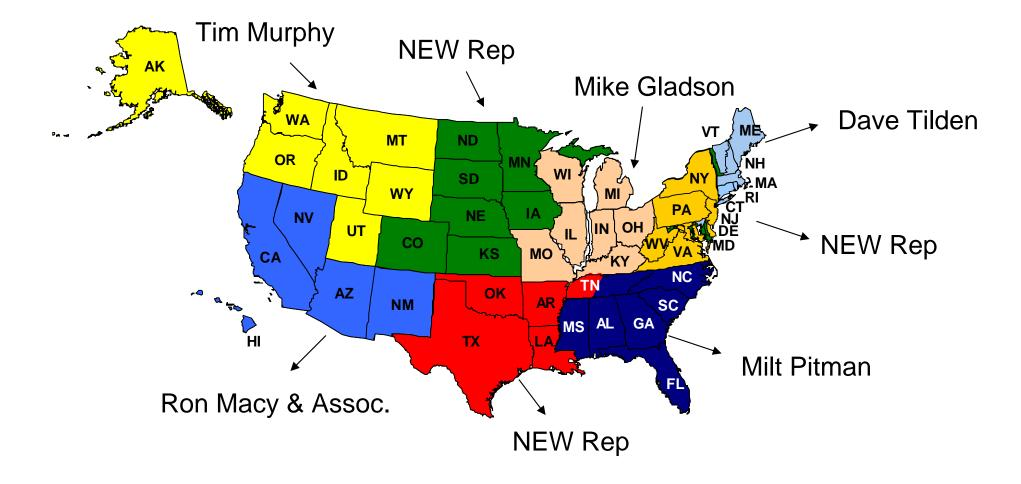


Co-Op Advertising Retail Training Increased Sales Team





D'S FOREMOST OUTFITTER



Ruger Business System

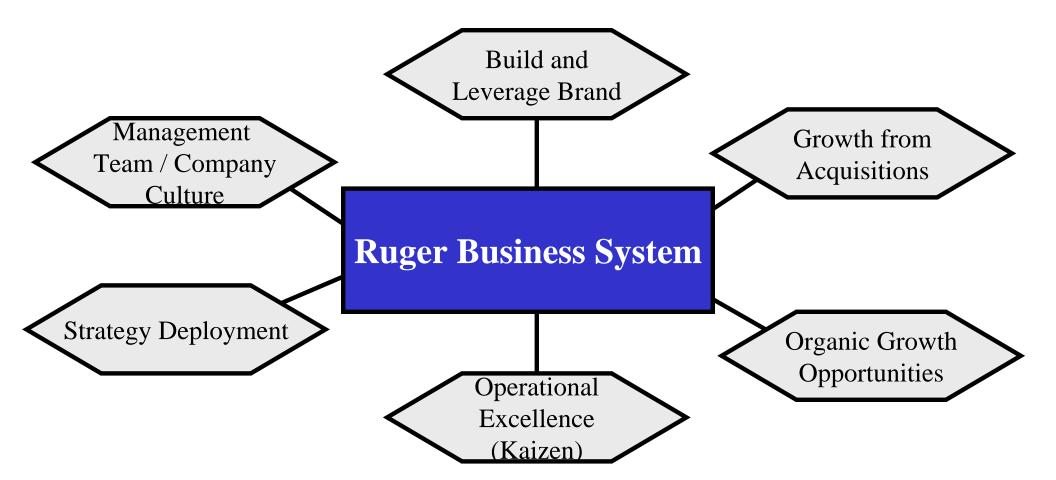


 Ruger is implementing a business system that relentlessly pursues the <u>elimination</u> of all <u>non-value-added activities</u> from <u>every business process</u> with the ultimate goal of providing World-Class quality, delivery and service to our customers at the lowest possible cost.

Ruger Business System

Ruger Business System





Ruger Business System



- Bill Ruger, Sr. set the direction for the Company for 50+ years
- New management team
 - First priority fix the base business
 - Clean up the balance sheet
 - Develop and implement a strategy for the future
 - Initial tool used will be Strategy Deployment
- Strategy Deployment
 - Step-by-step planning, implementation, and review process for managing change during the lean transformation
- Next steps
 - Set breakthrough objectives
 - Identify strategies to achieve the objectives
 - Prioritize and resource specific initiatives for the upcoming year

Breakthrough Objectives:

- 100% Customer Service, 100% Fill, On-Time
 - 2 hours for catalog SKUs
 - Promised lead time for special make-up SKUs
- 20% Productivity Improvement Each Year
- 20% Operating Profit
- 12x Inventory Turns
- 50% Reduction in Scrap/Rework Each Year
- Double In Size Every 3-5 Years
- 33% of Sales from Products Launched in Past 2 Years
- Reduce Product Development Time: Derivative-3 months;
 Platform-6 months; Breakthrough-12 months

Caution – Forward Looking Statements



Statements made in the course of this meeting that state the Company's or Management's intentions, hopes, beliefs, expectations or predictions of the future are forward-looking statements. It is important to note that the Company's actual results could differ materially from those projected in such forward-looking statements. Additional information concerning factors that could cause actual results to differ materially from those in the forwardlooking statements is contained from time to time in the Company's SEC filings, including but not limited to the Company's reports on Form 10-K for the year ended December 31, 2007 and Form 10-Q for the quarter ended March 29, 2008. Copies of these documents may be obtained by contacting or the SEC or on the Company the Company website at www.ruger.com/corporate/ or the SEC website at WWW.Sec.gov. Furthermore, the Company disclaims all responsibility to update forwardlooking statements.

Ruger Business System

2008 Strategy Deployment:

- Increase product demand
- Execute new product plan
- Seek complimentary acquisitions
- Re-engineer existing product lines
- Increase production capacity to fill existing orders and build safety stock inventory of finished goods
- Continue lean transformation
- Get out of the Dorr building
- Reduce cost of goods sold



Ruger Business System

2008 Strategy Deployment (continued):

- Reduce breakeven point
- Eliminate need for 3 out of 4 quarterly physical inventories per year
- Upgrade information systems
- Start to develop a learning culture
- Develop a culture of safety awareness

Product Manufacturing



In Late 2006, started going lean (adopting a Toyota-style production system):

- Relentless, ongoing effort to eliminate waste
- Implementation of single-piece flow cells and pull systems
- Reduction of inventory
- Required:
 - Complete cultural change
 - Change from piece rate to hourly pay system
 - Change from one annual order to frequent orders on demand at distributor convenience
 - Major re-layout of the operations to accommodate flow cells rather than movement of large batches of inventory
 - Significant engineering resources



The Elimination of Waste

- Over-production
- Waiting
- <u>Transportation</u>
- Over-processing
- Inventory

- <u>Motion</u>
- Defects/Rework
- <u>People Utilization</u>

- Producing more or faster than needed
 - Idle time created when people wait for things
- Movement of information or material
- Additional effort which adds no value or is not required
- Any supply in excess of customer (internal and external) requirements necessary to produce goods or services just-in-time
- Any movement of people or machines
- Effort spent in not doing it correct the first time
- Not engaging everyone in improving the business

Relentless pursuit of the elimination of waste



Product Manufacturing

10/22 Receiver Before Kaizen





Product Manufacturing

10/22 Receiver After Kaizen





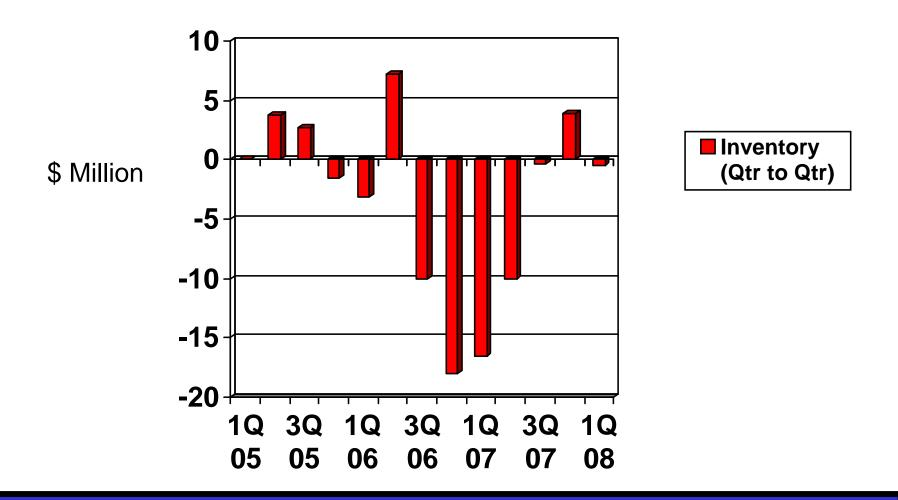
10/22 Receiver Kaizen Results

	Before	After	Improvement
Floor Space	737 sq. ft.	433 sq. ft.	41% reduction
Part travel distance	1,469 ft.	62 ft.	96% reduction
WIP Inventory	15,623	4,590	70% reduction
Production Output	750	800	7% increase
# of Operators	7	6	14% reduction
Productivity (pcs/hr)	11.1	16.7	50% increase

Product Manufacturing



• Steady reduction in raw materials, work in process, and finished goods



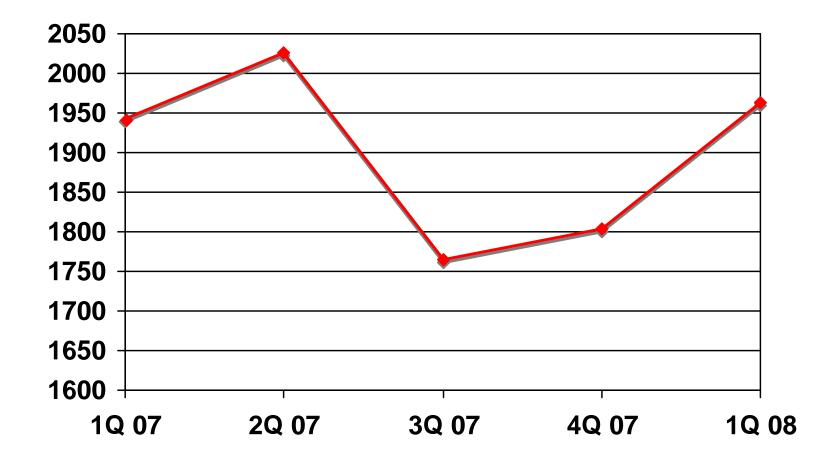
\$23.1 million of inventory reduction in 2007





Average Daily Production of Firearms

• Steady improvement in Q1 2008 compared to Q2 and Q3



Product Manufacturing



- The difference between this year and last:
 - Last year we were burning up inventory, and found many significant manufacturing issues
 - This year we are selling what we are producing, have addressed many, but not all design-for-manufacturability issues, and are making progress on our lean conversion
- More new product introductions to meet consumer demand





2007 Changes

- Chairman of the Board shall be an independent Director, and an independent Director shall be Lead Director in the absence of the Chairman
- Executive session of the independent Directors shall be held in conjunction with each regularly scheduled Board meeting
- Amended 2007 Stock Incentive Plan to clarify that options may never be re-priced
- Any stock option or restricted stock awards shall only be granted on the 4th business day following the filing of a 10-Q or 10-K

Corporate Governance



- Majority of stock options are subject to performance-based vesting
- Multiple bonus plans consolidated down to one, performancebased program for all participants
- For all officers, the performance-based bonus program is partially paid in deferred stock with 3-year vesting and 1-year mandatory post-vesting holding period
- Shifted retirement benefits from defined-benefit plans to 401(k) defined-contribution plan

Investor Communications



Value-relevant Information

- Product Demand
- Product Manufacturing
- Earnings
- Balance Sheet
- Significant Events
- Transparency

Financial Statements

- Added LIFO and E&O reserve detail to balance sheet
- Full cash flow statement included in Form 10-Q
- Management's Discussion and Analysis (MD&A)
 - Simplified wording to make it easier to read
 - Unit Data Table
 - Orders received and ending backlog table
 - Detailed discussion of orders received and production
 - Detailed gross margin table
 - Detailed discussion of accounting charges including:
 - LIFO, E&O, Product Liability, Overhead Rate Change
 - Discussion of E&O Reserve Methodology

• Form 10-K

- Conformed litigation and legislation disclosures with introductory parenthetical
- Accounts receivable table for top customers
- Sales table for top customers

• Q3 Shareholders Letter

- Special circumstances triggered need for prompt, enhanced communications
- Detailed review of value-relevant information, including internal analyses

Gross Margin



Consolidated Operating Results

	2008		2007		2007		2007		2007	
Consolidated	Q1		Q4		Q3		Q2		Q1	
Net Sales Total Cost of Products sold, be LIFO and overhead rate		100%\$	34,058	100%\$	31,864	100% \$	42,107	100% \$	6 48,456	100%
adjustments to inventory, produliability, and product recall	30,819	72.5%	30,667	90.0%	25,463	79.9%	31,479	74.8%	35,561	73.4%
Performance gross margin	11,686	27.5%	3,391	10.0%	6,400	20.1%	10,628		12,896	26.6%
LIFO expense (income)	98	0.2%	1,729	5.1%	(237)	-0.7%	(6,144)	-14.6%	(4,423)	-9.1%
O/H rate adjustments to invente	ory (464)	-1.1%	(3,583)	-10.5%	760	2.4%	2,827	6.7%	1,399	2.9%
Product Liability	189	0.4%	231	0.7%	283	0.9%	817	1.9%	356	0.7%
Product recall expense	1,208	2.8%	-	0.0%	-	0.0%	-	0.0%	-	0.0%
Gross margin	\$ 10,655	25.1%\$	5,013	14.7%\$	5,595	17.6%\$	13,128	31.2%\$	5 15,563	32.1%

Operating Performance



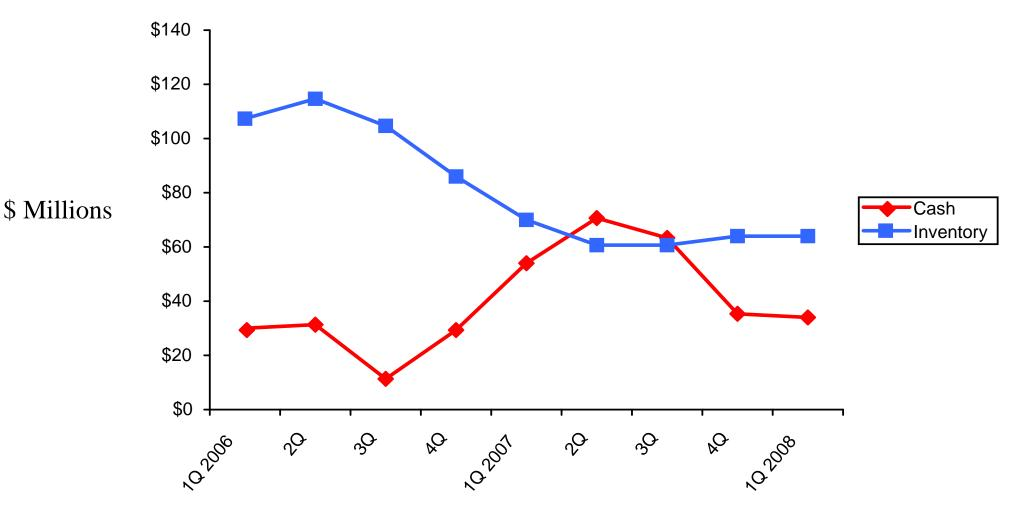
	2008	2007	2007	2007	2007	
	Q1	Q4	Q3	Q2	Q1	
Units Ordered	260,084	113,072	80,927	115,312	175,729	
Units Produced	124,316	104,902	100,781	131,999	127,237	
Units Shipped	137,689	111,857	98,590	129,649	141,736	
Daily shipments	2,257	1,929	1,700	2,058	2,250	
Reported operating income	\$ 2,326	\$ (2,387)	\$ (2,566)	\$ 6,049	\$ 7,915	
Adjustments to analyze unde	rlying operating pe	erformance				
LIFO	98	1,730	(238)	(6,143)	(4,423)	
O/H rate	(464)	(3,582)	760	2,826	1,400	
Severances	707	92	132	190	1,038	
E&O reserve	(418)	261	(122)	(443)	(1,025)	
Pension curtailment	-		1,143	-		
Asset impairment	-	1,775	489	-	-	
Recorded product liability	189	231	282	817	356	
SR-9 Retrofit Expense	1,208	-	-	-	-	
Total adjustments	1,320	507	2,446	(2,753)	(2,654)	
Underlying Operating Performance Comparison	\$ 3,646	\$ (1,880)	\$ (120)	\$ 3,296	\$ 5,261	
Underlying Operating Performance Per Day	\$ 60	\$ (32)	\$ (2)	\$ 53	\$ 84	

Cash Flow



	2008		2007			
Cash from Operations	Q1		Q4	Q3	Q2	Q1
Operating profit as reported	2,374		(2,387)	(2,565)	6,048	7,915
Less non-cash (income) expense:						
Depreciation	1,117		1,246	1,018	1,017	1,091
LIFO (Income) Expense	98		1,730	(237)	(6,144)	(4,423)
O/H Rate Change (Income)Expense	(464)		(3,583)	760	2,827	1,400
E&O (accrual) reversal	(418)		261	(122)	(443)	(1,025)
Pension Curtailment	-		-	1,143	-	-
Asset impairment	-		1,775	489	-	-
FAS 123(R) cost	104		199	115	106	76
Pre-tax cash from operating profit	2,811		(759)	601	3,411	5,034
Pre-tax cash from Other income						
Cash proceeds from sale of non manufacturing assets	-		-	57	5,106	7,379
Interest Income	163		508	772	746	448
Other income	(195)		31	51	(111)	(108)
Pre-tax cash from Other income	(32)		539	880	5,741	7,719
Income Taxes	(890)		1,376	1,124	(3,435)	(5,396)
Cash used for capital expenditures	(1,932)		(1,340)	(1,824)	(564)	(740)
Cash from balance sheet changes						
(Increase) decrease in accounts receivable	(2,506)		(570)	(1,607)	3,712	836
(Increase) decrease in inventory (net of adjustments above)	818		(224)	(312)	6,853	13,791
(Increase) decrease in prepaids and other assets	(58)		(6,118)	(2,419)	452	245
(Increase) decrease in deferred income taxes	(420)		(2,233)	2,825	972	908
Increase (decrease) in payables and other liabilities	(69)		1,913	(1,647)	(518)	(1,381)
Increase (decrease) in product liability	(99)		(90)	(90)	523	(151)
Increase (decrease) in income taxes	1,007		(447)	(3,412)	(642)	3,858
Tax withholdings on exercise of stock options			-	(1,126)	-	-
Cash generated from balance sheet	(1,327)		(7,769)	(7,788)	11,352	18,106
Net cash generated for shareholders	(1,370)		(7,953)	(7,007)	16,505	24,723
Repurchase and retirement of common stock	-	((20,000)	-	-	-

Inventory and Cash Balance





Cash Position



March 29, 2008 Cash Balance

Possible Uses of Cash

- Acquisitions
- Stock Buyback
- Regular Quarterly Dividend

The Company will use its cash to generate shareholder value, or it will be returned to the shareholders.

\$35.2 million

Investment Highlights

- Leading Firearms Brand
- Experienced, Dynamic Board of Directors
- Strong Management Team
- Strong Market Position in Rifles, Revolvers and Pistols
- Recent, Exciting New Product Launches
- Strong Balance Sheet: Well positioned to take advantage of business opportunities as they arise
- Improving Fundamentals

NYSE: RGR

Shares Outstanding: 20.4 Million Price: \$7.64 (4/18/08) Market Capitalization: \$154 Million

Questions?



Caution – Forward Looking Statements



Statements made in the course of this meeting that state the Company's or Management's intentions, hopes, beliefs, expectations or predictions of the future are forward-looking statements. It is important to note that the Company's actual results could differ materially from those projected in such forward-looking statements. Additional information concerning factors that could cause actual results to differ materially from those in the forwardlooking statements is contained from time to time in the Company's SEC filings, including but not limited to the Company's reports on Form 10-K for the year ended December 31, 2007 and Form 10-Q for the quarter ended March 29, 2008. Copies of these documents may be obtained by contacting or the SEC or on the Company website the Company at www.ruger.com/Corporate/ or the SEC website at www.sec.gov . Furthermore, the Company disclaims all responsibility to update forwardlooking statements.



